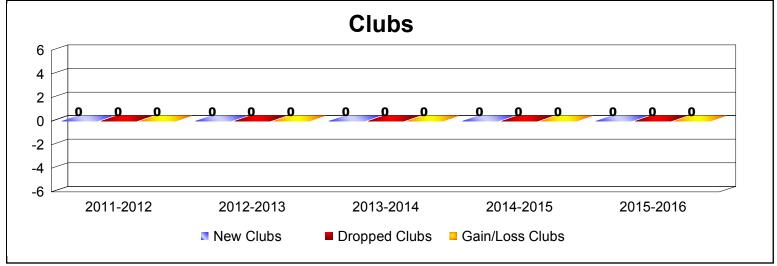
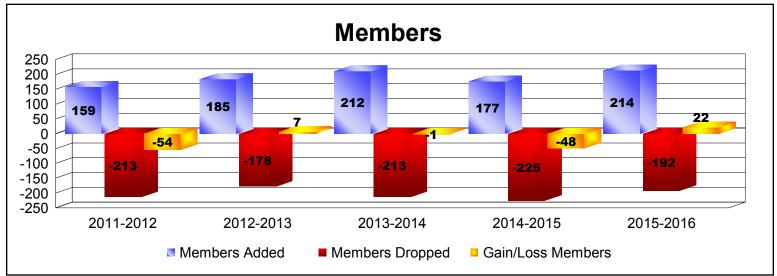
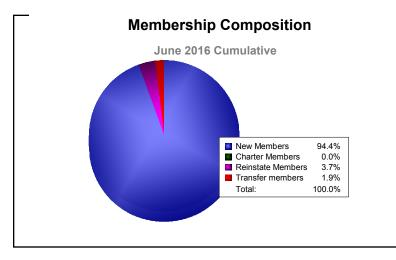
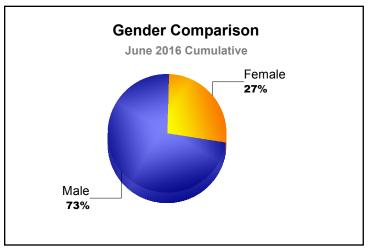
District 5M 2 As of June 2016 Cumulative

Year	New Clubs	Dropped Clubs	Gain/ Loss Clubs	New Members	Charter Members	Reinstate Members	Transfer Members	Total Member Added	Total Members Dropped	Gain/ Loss Members
2011-2012	0	0	0	151	0	5	3	159	-213	-54
2012-2013	0	0	0	173	1	4	7	185	-178	7
2013-2014	0	0	0	195	2	5	10	212	-213	-1
2014-2015	0	0	0	164	1	4	8	177	-225	-48
2015-2016	0	0	0	202	0	8	4	214	-192	22
Average	0	0	0	177	1	5	6	189	-204	-15









MBR0065 Page 1 of 1 9/15/2016 10:41:05AM